# **HITACHI**

Reliable solutions





### **HYDRAULIC EXCAVATOR**

Model Code: ZX180LC-5B / ZX180LCN-5B Engine Rated Power: 90.2 kW (121 HP)

Operating Weight ZX180LC-5B: 18 500 - 20 100 kg

ZX180LCN-5B: 18 200 - 19 500 kg

Backhoe Bucket ISO Heaped: 0.45 - 1.00 m<sup>3</sup>



# WALK AROUND

## **CONTENTS**

#### 4-5 Performance

Enhanced power, torque and speed ensure the optimum performance of every Hitachi machine.

#### 6-7 Productivity

The new ZAXIS have a high impact on efficiency but a low impact on the environment.

#### 8-9 Comfort

The cab of the new ZAXIS provides a safer and comfortable work space.

#### 10-11 Durability

Hitachi is renowned for manufacturing high-quality machines that can meet the demands of the toughest job sites.

#### 12-13 Maintenance

Easily accessible features for cleaning and routine maintenance maximise the availability of the ZAXIS 180.

#### 14-15 Hitachi Support Chain

A wide range of after-sales services and support options is available to all our customers.

#### 16-24 Specifications

#### **Higher productivity**

The HIOS III hydraulic system achieves higher productivity with better fuel consumption than the conventional ZAXIS model, which helps to reduce costs.

#### Added durability

The strengthened brackets on the boom end and foot are equipped with bushings to withstand rugged environments.

#### **Faster movement**

The arm recirculation cancel and hydraulic boosting systems increase the arm speed during operation.

#### **Enhanced versatility**

The attachment support system allows for the easy installation of attachments.



The design of the new Hitachi ZAXIS 180 medium excavator is inspired by one aim - empower your vision.

It delivers on five key levels: performance, productivity, comfort, durability and reliability. We recognise that fleet owners require high-quality, efficient machines that can work effectively, even in challenging conditions. We also realise that operators need a safer, user-friendly work space, and a machine that can respond to their skills with speed and precision. And to achieve a satisfying result, on time, on budget and to a high standard, we have aimed to maximise availability of the new ZAXIS 180 with easy maintenance features and the Hitachi Support Chain after-sales programme.





# PERFORMANCE

The powerful ZAXIS 180 has been designed to deliver an outstanding level of performance, but with lower fuel consumption than its predecessor. Its enhanced hydraulics ensure a smooth, fast and precise operation on any earthmoving or construction site, helping you to increase production and meet targets successfully. Reduced fuel consumption will have a direct impact on your running costs and overall profitability, allowing you to make a quick return on your initial investment.



# Enhanced power and speed set a new standard on the job site







#### Higher level of performance

Winning tenders and meeting production targets are highly competitive processes for you to develop your business. The choice of construction machinery is of paramount importance and your success relies on the productivity and efficiency of your equipment.

The new HIOS III hydraulic system allows the operator to manoeuvre the machine easily and perform smooth combined operations quickly, whether the machine is digging or loading a dump truck.

Furthermore, a reduction of 22% in fuel consumption is also possible in ECO mode\*. This still delivers a relatively high level of productivity using the same amount of fuel.

#### Lower fuel with high productivity

The success of your business is influenced by the productivity and efficiency of your equipment. Ultimately, your investment in Hitachi construction machinery can help you to meet production targets and compete successfully to win tenders within your market.

The hydraulic boosting system and other hydraulic systems enable the arm roll-in speed to increase when the load is relatively low. Our tried-and-tested power-boost feature has also increased by 10% to deliver an enhanced level of excavating performance and lifting power.

The versatility of the ZAXIS 180 may be evidenced by the attachment support system, with 11 modes that can be registered on the monitor for the easy fitment of different attachments.

- 4% reduction in fuel consumption (PWR mode vs ZX-3 P-mode)\*
- 22% reduction in fuel consumption (ECO mode vs ZX-3 P-mode)\*
- HIOS III hydraulic system higher productivity and lower fuel consumption
- Attachment support system
- Power-boost

<sup>\*</sup> Based upon typical work pattern collected via Global e-Service



# PRODUCTIVITY

The new ZAXIS medium excavators may have a smaller impact on the environment, but they also have a greater impact on productivity levels. Designed with a variety of powerful and innovative features, the new ZAXIS 180 can help to increase production on any job site in an efficient and sustainable way. This results in a cleaner, quieter working environment and a healthier profit for your business.



# Striking a balance between powerful and sustainable efficiency







#### Sustainable efficiency

We are dedicated to the sustainable development of the Hitachi product range, particularly for use on urban job sites. Therefore, the new ZAXIS 180 is a sign of our commitment to minimising the impact of construction machinery on the environment in compliance with EU emission control Stage IIIB.

The ZAXIS 180 has been fitted with a muffler filter to capture air pollutants, which is automatically burnt thanks to an oxidation catalyst and exhaust temperature control. The variable geometry turbocharger and high volume-cooled EGR (Exhaust Gas Recirculation) also help to reduce nitrous oxide levels.

As well as reducing emissions, the ZAXIS 180's Auto Shut-down helps to prevent fuel wastage and lowers the level of noise in the cab.

In addition, all resin parts on the new ZAXIS medium excavator range are suitable for recycling and clearly marked for ease of use in this process.

#### **Powerful efficiency**

We are also focusing on finding the right balance between people, planet and profit. So, we have assessed the total cost of ownership for the new ZAXIS 180 to ensure that your new machine contributes to the profitability of your business.

The powerful new-generation Stage IIIB-compliant engine in the ZAXIS 180 delivers higher productivity, with greater fuel efficiency and is fitted with state-of-the-art controls throughout all of the components.

Hitachi medium excavators are renowned for their powerful and reliable performance, especially when there are daily targets and ultimate deadlines to meet on busy job sites. The latest range of ZAXIS models have been designed for increased productivity without burdening the environment through sustainable operations.


- Powerful and sustainable
- Stage IIIB-compliant engine
- Muffler filter that captures particulate matter
- Variable geometry turbocharger
- High volume-cooled EGR system

- Environmentally friendly design
- Auto Shut-down fuel saving for carbon dioxide reduction



# COMFORT

A comfortable working environment is a top priority for owners and operators, so we aimed to design a cab for the new ZAXIS medium excavator range that would reflect their requirements and exceed their expectations. With excellent all-round visibility, ample leg room and a range of user-friendly features, the cab of the ZAXIS 180 is safe and spacious, helping you to feel in complete control.



# Inside and out, the new ZAXIS medium excavators lead the way







#### From the comfort of the cab

After a long shift on a road construction site or in the quarry, you need to feel ready to enjoy the rest of your day. Hitachi has taken the lead in operator comfort with the new ZAXIS 180, so that you can do just that.

The fully adjustable air-suspension seat features a new sliding mechanism with the capacity to be moved back further than ever before. The space underneath the monitor has also been expanded to allow for more leg room. The pressurized cab keeps dust and particles from entering.

#### **All-round visibility**

Busy construction sites demand your full attention to avoid unnecessary damage or health and safety issues. The enhanced visibility – especially down the right-hand side of the new ZAXIS – will also save you time (and money), thanks to the latest innovations from Hitachi.

The repositioning of the monitor and door enhances your view, as well as making access to and from the cab much easier. The latest rear-view camera offers a closer view of the counterweight to minimise the blind spot.

#### **User-friendly functionality**

Hitachi has invested heavily in the advanced technology inherent within the new ZAXIS. The power remains firmly at your fingertips thanks to the functionality of the colour monitor and ergonomic controls.

The new multi-function LCD monitor has a large seven-inch screen that is easy to view. It provides a wide range of useful technical information, including a clear indication of the machine's status and settings with multi-lingual support in up to 32 languages. The monitor and ergonomically designed switches have been grouped together within easy reach of your right hand. The proportional switch in the new, optional, auxiliary function lever allows easy control of the front attachment.

#### Enjoy your work

Time flies when you're having fun, but we also realise that a happy operator is also a more productive one. That's why we have renewed our focus on providing a relaxed and enjoyable working environment within the cab.

The controls for the AM/FM stereo radio are now fully adjustable from the colour monitor. An auxiliary terminal has also been added to the sound system, so that you can work efficiently and smoothly to your favourite music via devices such as MP3 players and the inclusion of storage for an MP3 player.

- High-spec ROPS pressurised cab
- Enhanced visibility
- New colour LCD monitor
- Easily accessible real-time information

- Expansive leg room
- Ergonomically designed control panel
  - Auxiliary terminal and storage for an MP3 player



# DURABILITY

Several decades of manufacturing high-quality construction equipment has given Hitachi unrivalled expertise in developing machines that can cope with the toughest job sites and most challenging projects. The new ZAXIS medium excavator range is a perfect example and incorporates the latest advancements in technology. So you can be assured of its reliability and durability for even the most difficult working conditions.



# Build to conquer tough working environments







#### **Durable parts**

The new ZAXIS 180 has been designed to operate in the most challenging of working conditions. Tough job sites require reliable machines, which deliver increased levels of availability and productivity. The bottom line is that you will enjoy a lower cost of ownership thanks to the durability of our medium excavators.

The strengthened boom end and foot on each new ZAXIS 180 are good examples. The brackets on the boom end and foot have been equipped with bushings to enhance their durable characteristics and withstand the rigours of long hours in rugged environments.

A filter-type high-performance water separator is provided standard. It captures moisture in fuel, even from fuel which contains a large amount of moisture.

#### Reinforced undercarriage

The front idler and adjuster cylinder have been reinforced on the ZAXIS 180 for added durability. In addition, mud no longer sticks to the adjuster cylinder.

Reliability has been further addressed with increase in the welded section parts that comprise the X-beam. The travel motor brackets' upper and lower plates have been extended, which has delivered a 40% reduction in stress.

#### **ROPS-compliant cab**

The pressurised and ROPS-compliant CRES V (Center pillar reinforced structure) cab prevents the penetration of dust and protects you from the potential risks of the job site. The Roll-over Protective Structure (ROPS) is designed to protect the operator in the unlikely event of the machine tipping or rolling over.

- Proven Hitachi quality
- More than 40 years of expertise
- Strengthened front attachment
- Reinforced undercarriage



# MAINTENANCE

The new ZAXIS 180 has been designed to enable you to carry out quick and convenient maintenance and service checks, guaranteeing higher availability and greater reliability of your machine. Many features are easily accessible from ground level and some have been repositioned, making it simpler and less time-consuming to perform routine maintenance and cleaning procedures. This means you can spend more time doing the work you really enjoy.



# Keep working for longer thanks to user-friendly accessible features







#### Easy access

We have made life easier for you by introducing a range of convenient features integrated within the new ZAXIS range of medium excavators. Our engineers have assessed your requirements and integrated a number of time-saving factors for routine maintenance.

Using the technology within the multi-function LCD monitor you can check engine oil volumes and see the warning light that appears when the hydraulic oil and fuel filters are due for replacement. In addition, you can set the routine service schedule to help prevent breakdowns each time the ignition switch is turned on.

On the exterior of the ZAXIS 180, the air conditioning condenser can be easily opened for cleaning the condenser and radiator. Severe blockages can also be cleared by blowing air through the convenient one-touch openable upper cover above the radiator.

From ground level, you can replace the fuel filters, engine oil filter and air cleaner, and other work is aided by non-slip steps for easy access to the upper structure of the machine.

#### **Easy cleaning**

We believe that easy routine maintenance enhances the levels of productivity and availability for your machine. That's why we have designed the ZAXIS 180 with a series of convenient and quick solutions, so that you can enjoy long, trouble-free days on the job site.

The interior anti-dust filter is a good example of these initiatives. It has been placed on the outside of the air conditioning condenser and fuel cooler, and away from the fan so that dust and particles can be caught evenly without them collecting in one place.

The cooling package has been placed in parallel and the slanted side frame also aids the cleaning process.

- Global e-Service monitors muffler filter
- Daily checks from ground level
- Oil volumes checked from the operator's seat
- Quick and easy service access



# SUPPORT CHAIN

As soon as you become a Hitachi customer, you can rely on first-class after-sales service from your authorised dealer. Hitachi provides extensive support to each of the dealers within the European network, so that they can ensure your ZAXIS 180 continues to meet your requirements and exceed expectations. To further protect your investment in Hitachi construction machinery, we have introduced the Hitachi Support Chain after-sales programme. This gives you the flexibility to create a tailor-made service plan from the the following key-areas, "links" in the chain of service available from Hitachi via your local dealer.







# A flexible after-sales programme created to protect your investment

#### Global e-Service

The new ZAXIS excavator is equipped with a GPRS communication system\*. This sends a wide range of machine data to the Hitachi main server. Via the Global e-Service database, you will have remote access to all of this data. All you need is an internet connection and your Global e-Service log-in details.

Global e-Service enables you and your dealer to download and share this data, helping you to remotely manage your fleet. The online facility also helps your dealer to proactively advise you on preventive maintenance and related special offers.

The latest information on the ZAXIS excavator is available 24/7 and includes operational data, such as the number of working hours, fuel consumption figures, working modes and location. This helps you to reduce running costs, plan jobs efficiently and keep up to date with machine maintenance – to ensure optimum performance and minimal downtime.

#### **Technical support**

The professional and highly trained Hitachi service team combines the global expertise and knowledge of Hitachi Construction Machinery with your local language and culture. We take a proactive approach towards customer service by continuously training our dealer personnel, so that the available global knowledge is passed on to each individual technician in our dealer network.

#### **Extended warranty and service contracts**

Every new Hitachi model is covered by a full manufacturer's warranty. However, your ZAXIS excavator may require extra protection due to severe working conditions or to minimise equipment repair costs. To meet these demands, our dealers offer the option of a unique extended warranty programme (HELP – Hitachi Extended Life Program) and comprehensive service contracts – the most effective way to optimise the performance of your new ZAXIS excavator.

#### Parts and Remanufactured Components

Hitachi offers different lines of parts and components to suit your specific needs. In addition to our range of genuine parts, there are other options available:

- If your machines have been working for several years, Hitachi can offer a second line of genuine parts as an attractively priced solution.
- For that highly demanding application or climate, Hitachi provides a line of parts with extra performance.
- When you are looking for an economical solution for preventive replacements, remanufactured components are the best option.

Whatever choice you make, you can be assured of the renowned Hitachi quality and warranty to give you added peace of mind.

Your Hitachi dealer can supply you with more details on each of the above parts lines.



\* The GPRS communication system is standard equipment for new ZAXIS excavators, however, the availability of the communication system depends on licensing regulations in your country. Please contact your Hitachi dealer for more information or to apply for a Global e-Service account.

- Check each of your machines from your office 24/7
- Have a remote insight into fuel consumption
- Check the current and previous locations and movements of your machine(s)
- See maintenance status and items due for renewal on each of your machines
- Receive e-mail notifications for any machine alerts, unexpected movements and so on

## **SPECIFICATIONS**

ENGINE	
Model	Isuzu AM-4JJ1X
Туре	4-cycle water-cooled, common rail direct injection
Aspiration	Variable geometry turbocharged, intercooled, cooled EGR
Aftertreatment	Muffler filter
No. of cylinders	4
Rated power	
ISO 9249, net	90.2 kW (121 HP) at 2 200 min <sup>-1</sup> (rpm)
EEC 80/1269, net	90.2 kW (121 HP) at 2 200 min <sup>-1</sup> (rpm)
SAE J1349, net	90.2 kW (121 HP) at 2 200 min <sup>-1</sup> (rpm)
Maximum torque	406 Nm (41.4 kgfm) at 1 800 min <sup>-1</sup> (rpm)
Piston displacement	2.999 L
Bore and stroke	95.4 mm x 104.9 mm
Batteries	2 x 12 V / 74 Ah

#### HYDRAULIC SYSTEM

#### **Hydraulic Pumps**

Main pumps	2 variable displacement axial piston pumps
Maximum oil flow	2 x 191 L/min
Pilot pump	1 gear pump
Maximum oil flow	33.6 L/min

#### **Hydraulic Motors**

Travel	2 variable displacement axial piston motors
Swing	1 axial piston motor

#### **Relief Valve Settings**

Implement circuit	34.3 MPa (350 kgf/cm²)
Swing circuit	32.4 MPa (330 kgf/cm²)
Travel circuit	34.3 MPa (350 kgf/cm²)
Pilot circuit	3.9 MPa (40 kgf/cm²)
Power boost	38.0 MPa (388 kgf/cm²)

#### **Hydraulic Cylinders**

	Quantity	Bore	Rod diameter
Boom	2	120 mm	85 mm
Arm	1	125 mm	90 mm
Bucket	1	105 mm	75 mm
Positioning *1	1	150 mm	100 mm

<sup>\*1 :</sup> For 2-piece boom

#### UPPERSTRUCTURE

#### **Revolving Frame**

D-section frame for resistance to deformation.

#### **Swing Device**

Axial piston motor with planetary reduction gear is bathed in oil. Swing circle is single-row. Swing parking brake is spring-set/hydraulic-released disc type.

#### **Operator's Cab**

Independent spacious cab, 1 005 mm wide by 1 675 mm high, conforming to ISO\* Standards.

#### UNDERCARRIAGE

#### **Tracks**

Heat-treated connecting pins with dirt seals. Hydraulic (grease) track adjusters with shock-absorbing recoil springs.

#### **Numbers of Rollers and Shoes on Each Side**

Upper rollers	2
Lower rollers	7
Track shoes	46
Track guard	1

#### **Travel Device**

Each track driven by 2-speed axial piston motor. Parking brake is spring-set/hydraulic-released disc type.

Maximum traction force ... 169 kN (17 250 kgf)

#### **SOUND LEVEL**

Sound level in cab according to ISO 6396LpA 70	dB(A)
External sound level according to ISO 6395 and	
EU Directive 2000/14/ECLwA 100	dB(A)

#### **SERVICE REFILL CAPACITIES**

Fuel tank	320.0 L
Engine coolant	22.0 L
Engine oil	17.0 L
Swing device	6.2 L
Travel device (each side)	6.8 L
Hydraulic system	220.0 L
Hydraulic oil tank	125.0 L

<sup>\*</sup> International Organization for Standardization

#### WEIGHTS AND GROUND PRESSURE

#### **Operating Weight and Ground Pressure**

			ZAXIS 180LC				ZAXIS 1	180LCN		
Boom type		n type	Monoblock		2-Piece		Monoblock		2-Piece	
Shoe type	Shoe width	Arm length	kg	kPa(kgf/cm²)	kg	kPa(kgf/cm²)	kg	kPa(kgf/cm²)	kg	kPa(kgf/cm²)
	500 mm	2.26 m	-	-	-	-	18 200	49 (0.50)	18 900	51 (0.52)
	300 11111	2.71 m	-	-	-	-	18 200	49 (0.50)	19 000	51 (0.52)
	600 mm	2.26 m	18 500	41 (0.42)	19 300	43 (0.44)	18 400	41 (0.42)	19 200	43 (0.44)
600 11111	2.71 m	18 600	41 (0.42)	19 300	43 (0.44)	18 500	41 (0.42)	19 200	43 (0.44)	
Triple 700 mm	2.26 m	18 800	36 (0.37)	19 500	37 (0.38)	18 700	36 (0.37)	19 400	37 (0.38)	
grouser	70011111	2.71 m	18 800	36 (0.37)	19 600	37 (0.38)	18 700	36 (0.37)	19 500	37 (0.38)
	800 mm	2.26 m	19 000	32 (0.33)	19 800	33 (0.34)	-	-	-	-
	800 11111	2.71 m	19 100	32 (0.33)	19 800	33 (0.34)	-	-	-	-
	900 mm	2.26 m	19 300	28 (0.29)	20 100	30 (0.31)	-	-	-	-
	900 11111	2.71 m	19 400	29 (0.30)	20 100	30 (0.31)	-	-	-	-

Including 0.70 m³ (ISO heaped), bucket weight (600 kg) and counterweight (3 900 kg).

#### **Basic Machine Weight and Overall Width**



Excluding front end attachment, fuel, hydraulic oil and coolant etc. Including counterweight.

#### ZAXIS 180LC

Shoe width	Weight	Overall width
600 mm	14 700 kg	2 800 mm
700 mm	14 900 kg	2 900 mm
800 mm	15 200 kg	3 000 mm
900 mm	15 500 kg	3 100 mm

#### ZAXIS 180LCN

Shoe width	Weight	Overall width
500 mm	14 300 kg	2 500 mm
600 mm	14 600 kg	2 590 mm
700 mm	14 800 kg	2 690 mm

#### **Components Weight**

	Weight
Counterweight	3 900 kg
Monoblock boom (with arm cylinder and boom cylinder)	1 860 kg
2-Piece boom (with arm cylinder and boom cylinder)	2 330 kg
2.26 m arm (with bucket cylinder)	820 kg
2.71 m arm (with bucket cylinder)	880 kg
0.70 m³ bucket	600 kg

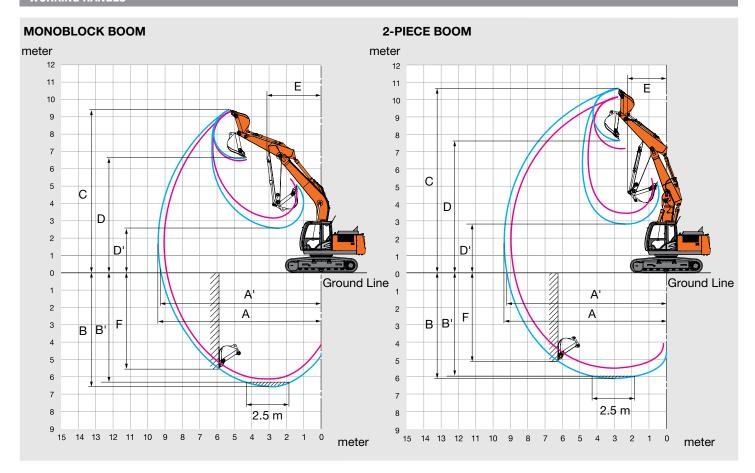
#### BUCKET AND ARM DIGGING FORCE

	ZAXIS 180LC / ZAXIS 180LCN						
Arm length	rm length 2.26 m						
Bucket digging force* ISO	127 kN (13 000 kgf)						
Bucket digging force* SAE : PCSA	112 kN (11 400 kgf)						
Arm crowd force* ISO	108 kN (11 100 kgf)	95 kN (9 700 kgf)					
Arm crowd force* SAE : PCSA	104 kN (10 600 kgf)	91 kN (9 300 kgf)					

<sup>\*</sup> At power boost

# **SPECIFICATIONS**

#### **WORKING RANGES**

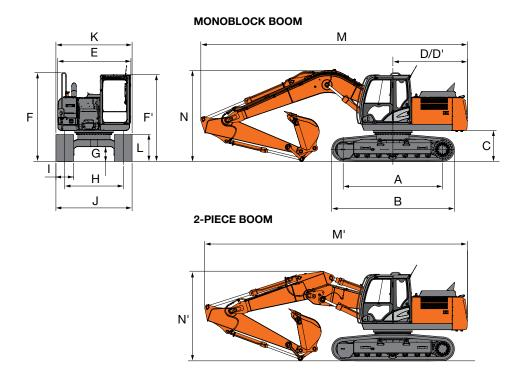


Unit: mm

	ZAXIS 180LC / ZAXIS 180LCN							
	Monoble	ock boom	2-Piece boom					
Arm length	2.26 m	2.71 m	2.26 m	2.71 m				
A Max. digging reach	9 070	9 430	8 980	9 350				
A' Max. digging reach (on ground)	8 910	9 270	8 810	9 190				
B Max. digging depth	6 120	6 570	5 640	6 050				
B' Max. digging depth (2.5 m level)	5 870	6 320	5 520	5 940				
C Max. cutting height	9 290	9 400	10 260	10 530				
D Max. dumping height	6 450	6 570	7 320	7 590				
D' Min. dumping height	3 030	2 580	3 590	2 800				
E Min. swing radius	3 140	3 130	2 280	2 230				
F Max. vertical wall digging depth	5 210	5 550	4 690	5 100				

Excluding track shoe lug

### DIMENSIONS



Unit: mm

	74.710.4001.0	743/10 4001 031
	ZAXIS 180LC	ZAXIS 180LCN
A Distance between tumblers	3 370	3 370
B Undercarriage length	4 170	4 170
* C Counterweight clearance	1 030	1 030
D Rear-end swing radius	2 550	2 550
D' Rear-end length	2 530	2 530
E Overall width of upperstructure	2 480	2 480
F Overall height of cab	2 950	2 950
F' Over height of upperstructure	3 010	3 010
* G Min. ground clearance	450	450
H Track gauge	2 200	1 990
I Track shoe width	G 600	G 500
J Undercarriage width	2 800	2 490
K Overall width	2 800	2 500
* L Track height with triple grouser shoes	920	920
MONOBLOCK BOOM		
M Overall length		
With 2.26 m arm	9 070	9 070
With 2.71 m arm	9 040	9 040
* N Overall height of boom		
With 2.26 m arm	3 100	3 100
With 2.71 m arm	3 080	3 080
2-PIECE BOOM		
M' Overall length	0.000	0.000
With 2.26 m arm	8 920	8 920
With 2.71 m arm	8 910	8 910
* N' Overall height of boom		
With 2.26 m arm	3 030	3 030
With 2.71 m arm	3 030	3 030

 $<sup>^{\</sup>star}$  Excluding track shoe lug  $\,$   $\,$  G: Triple grouser shoe

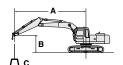
# LIFTING CAPACITIES

Notes: 1. Ratings are based on ISO 10567.

- Hatings are based on ISO 10507.
   Lifting capacity does not exceed 75% of tipping load with the machine on firm, level ground or 87% full hydraulic capacity.
   The load point is the center-line of the bucket pivot mounting pin on the arm.
   \*Indicates load limited by hydraulic capacity.

- 5. 0 m = Ground.

For lifting capacities, subtract bucket and quick hitch weight from lifting capacities without bucket.



A: Load radius B: Load point height C: Lifting capacity

Rating over-front	Rating over-side or 360 degrees	Unit : ko

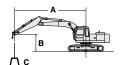
ZAXIS 180LC M	Rating over-front Rating over-side or 360 degrees Unit: kg						Unit : kg								
	Load					Load ra	dius m						A1		
Conditions	point	1.5		3.0		4.5		6.0		7.5		At max. reach			
Conditions	height m	ů	<b>-</b>	ů	<b>P</b>	ů	<b>©</b>	ů	<b>©</b>	ů	<b>•</b>	ů	<b>©</b>	meter	
Boom 5.50 m	6.0							*5 020	4 140			*4 460	3 850	6.26	
Arm 2.26 m	4.5			*7 800	*7 800	*5 980	*5 980	*5 300	4 050			*4 370	3 120	7.07	
Counterweight	3.0					*7 650	5 860	5 970	3 890			4 240	2 790	7.50	
J	1.5					8 970	5 500	5 780	3 720	4 170	2 720	4 080	2 670	7.60	
3 900 kg	0 (Ground)					8 770	5 320	5 650	3 600			4 190	2 720	7.40	
Shoe 600 mm	-1.5			*8 960	*8 960	8 740	5 300	5 620	3 570			4 650	3 000	6.88	
	-3.0			*12 530	10 200	8 840	5 380					5 810	3 710	5.93	
	-4.5			*9 380	*9 380							*6 740	6 070	4.28	
Boom 5.50 m	6.0							*4 510	4 190			*3 410	*3 410	6.69	
Arm 2.71 m	4.5					*5 370	*5 370	*4 900	4 090			*3 370	2 890	7.45	
	3.0					*7 060	5 950	*5 650	3 910	4 250	2 790	*3 490	2 590	7.86	
Counterweight	1.5					*8 720	5 540	5 790	3 720	4 160	2 710	*3 770	2 480	7.96	
3 900 kg	0 (Ground)			*4 890	*4 890	8 760	5 310	5 640	3 580	4 090	2 640	3 890	2 520	7.77	
Shoe 600 mm	-1.5	*5 200	*5 200	*8 820	*8 820	8 680	5 240	5 570	3 530			4 250	2 740	7.27	
	-3.0	*9 340	*9 340	*13 290	10 040	8 740	5 290	5 620	3 560			5 150	3 300	6.38	
	-4.5			*10 670	10 360	*7 440	5 500					*6 680	4 890	4.90	

	Load					Load ra	dius m							
Conditions	point	1.5		3.0		4.5		6.0		7.5		At max. reach		
Conditions	height m	ů	<b>*</b>	ů	<b>@</b>	ů	<b>©</b>	ů	<b>@</b>	ů	<b>@</b>	ů	<b>©</b>	meter
Boom 5.50 m	6.0							*5 020	3 710			*4 460	3 450	6.26
Arm 2.26 m	4.5			*7 800	*7 800	*5 980	5 600	*5 300	3 630			*4 370	2 790	7.07
Counterweight 3 900 kg	3.0					*7 650	5 190	5 890	3 460			4 190	2 480	7.50
	1.5					8 860	4 840	5 700	3 300	4 110	2 420	4 030	2 370	7.60
	0 (Ground)					8 650	4 670	5 580	3 190			4 140	2 420	7.40
Shoe 500 mm	-1.5			*8 960	8 600	8 620	4 640	5 540	3 160			4 590	2 660	6.88
	-3.0			*12 530	8 770	8 730	4 730					5 740	3 290	5.93
	-4.5			*9 380	9 120							*6 740	5 350	4.28
Boom 5.50 m	6.0							*4 510	3 760			*3 410	3 130	6.69
Arm 2.71 m	4.5					*5 370	*5 370	*4 900	3 660			*3 370	2 580	7.45
	3.0					*7 060	5 270	*5 650	3 480	4 190	2 490	*3 490	2 310	7.86
Counterweight 3 900 kg	1.5					*8 720	4 880	5 710	3 300	4 100	2 400	3 760	2 200	7.96
	0 (Ground)			*4 890	*4 890	8 650	4 660	5 560	3 170	4 030	2 340	3 840	2 230	7.77
Shoe 500 mm	-1.5	*5 200	*5 200	*8 820	8 460	8 570	4 590	5 500	3 110			4 190	2 420	7.27
	-3.0	*9 340	*9 340	*13 290	8 610	8 630	4 640	5 540	3 150			5 080	2 920	6.38
	-4.5			*10 670	8 920	*7 440	4 840					*6 680	4 320	4.90

# LIFTING CAPACITIES

- Notes: 1. Ratings are based on ISO 10567.
   2. Lifting capacity does not exceed 75% of tipping load with the machine on firm, level ground or 87% full hydraulic capacity.
   3. The load point is the center-line of the bucket pivot mounting pin on the arm.
   4. \*Indicates load limited by hydraulic capacity.
   5. 0 m = Ground.

For lifting capacities, subtract bucket and quick hitch weight from lifting capacities without bucket.



A: Load radius
B: Load point height
C: Lifting capacity

ZAXIS 180LC 2-PIECE BOOM									🖒 Rating over-front 💮 Rating over-side or 360 degrees Uni						
	Load					Load ra	adius m					Al			
Conditions	point	1.5		3.0		4.5		6.0		7.5		At max. reach			
Conditions	height m	ů	<b>⊕</b>	ů	<b>©</b>	Ů	<b>*</b>	ů	<b>©</b>	ů	<b>*</b>	Ů	<b>©</b>	meter	
2-Piece Boom	7.5					*5 620	*5 620					*4 960	*4 960	4.73	
Arm 2.26 m	6.0			*5 920	*5 920	*6 180	*6 180	*4 900	4 130			*4 390	3 930	6.15	
Counterweight	4.5			*9 910	*9 910	*6 780	6 560	*5 340	4 200			*4 250	3 150	6.97	
-	3.0	*11 640	*11 640	*12 350	11 530	*8 300	6 380	*5 800	4 110			*4 230	2 780	7.40	
3 900 kg Shoe 600 mm	1.5			*13 670	*11 390	*9 240	6 320	6 000	3 930	4 150	2 660	4 140	2 650	7.51	
	0 (Ground)	*11 840	*11 840	*15 040	10 930	9 270	5 890	5 840	3 710			4 250	2 710	7.31	
	-1.5	*17 090	*17 090	*15 310	10 460	9 1 1 0	5 530	5 670	3 560			4 730	3 000	6.77	
	-3.0	*20 770	*20 770	*14 180	10 280	*8 550	5 370					*4 410	3 760	5.81	
	-4.5														
2-Piece Boom	9.0											*5 020	*5 020	2.80	
Arm 2.71 m	7.5					*4 880	*4 880					*3 670	*3 670	5.29	
Counterweight	6.0					*5 200	*5 200	*4 590	4 230			*3 330	*3 330	6.59	
	4.5			*6 600	*6 600	*6 330	*6 330	*5 040	4 270			*3 250	2 900	7.36	
3 900 kg	3.0	*14 090	*14 090	*12 770	*11 580	*7 640	6 410	*5 500	4 200	*4 190	2 770	*3 340	2 580	7.77	
Shoe 600 mm	1.5	*12 000	*12 000	*13 460	*11 390	*9 210	6 170	5 980	4 020	4 180	2 690	*3 570	2 460	7.88	
	0 (Ground)	*11 550	*11 550	*14 720	11 130	*9 200	5 960	5 900	3 760	4 080	2 590	3 930	2 500	7.69	
	-1.5	*14 890	*14 890	*15 160	10 510	9 190	5 580	5 680	3 560			4 310	2 720	7.18	
	-3.0	*17 230	*17 230	*14 960	10 250	8 900	5 340	*5 480	3 510			*4 540	3 310	6.28	
	-4.5			*9 360	*9 360							*7 380	*7 380	3.56	

ZAXIS 180LCN 2-PIECE BOOM									Bating over-front Rating over-side or 360 degrees						
	Load					Load ra	idius m								
Conditions	point	1	1.5		3.0		4.5		6.0		5	At max. reach			
Conditions	height m	ů	<b>-</b>	ů	<b>©</b>	ů	<b>*</b>	ů	<b></b>	ů	<b>-</b>	ů	<b></b>	meter	
2-Piece Boom	7.5					*5 620	*5 620					*4 960	*4 960	4.73	
Arm 2.26 m	6.0			*5 920	*5 920	*6 180	6 070	*4 900	3 690			*4 390	3 510	6.15	
Counterweight	4.5			*9 910	*9 910	*6 780	5 970	*5 340	3 760			*4 250	2 800	6.97	
3 900 kg Shoe 500 mm	3.0	*11 640	*11 640	*12 350	*10 320	*8 300	5 770	*5 800	3 670			*4 230	2 460	7.40	
	1.5			*13 670	10 000	9 150	5 620	5 930	3 490	4 090	2 340	4 080	2 340	7.51	
	0 (Ground)	*11 840	*11 840	*15 040	9 420	9 170	5 200	5 770	3 280			4 190	2 380	7.31	
	-1.5	*17 090	*17 090	*15 310	8 980	9 000	4 850	5 600	3 130			4 670	2 640	6.77	
	-3.0	*20 770	*20 770	*14 180	8 800	*8 550	4 700					*4 410	3 310	5.81	
	-4.5													İ	
2-Piece Boom	9.0											*5 020	*5 020	2.80	
Arm 2.71 m	7.5					*4 880	*4 880					*3 670	*3 670	5.29	
	6.0					*5 200	*5 200	*4 590	3 810			*3 330	3 170	6.59	
Counterweight	4.5			*6 600	*6 600	*6 330	*5 980	*5 040	3 850			*3 250	2 570	7.36	
3 900 kg	3.0	*14 090	*14 090	*12 770	10 360	*7 640	5 810	*5 500	3 770	*4 190	2 460	*3 340	2 280	7.77	
Shoe 500 mm	1.5	*12 000	*12 000	*13 460	10 080	9 130	5 740	5 920	3 580	4 120	2 370	*3 570	2 170	7.88	
	0 (Ground)	*11 550	*11 550	*14 720	9 610	9 120	5 270	5 830	3 330	4 030	2 280	3 870	2 190	7.69	
	-1.5	*14 890	*14 890	*15 160	9 020	9 070	4 900	5 610	3 130			4 250	2 390	7.18	
	-3.0	*17 230	*17 230	*14 960	8 780	8 780	4 660	*5 480	3 090			*4 540	2 910	6.28	
	-4.5			*9.360	8 830							*7 380	6 730	3.56	

### **EQUIPMENT**

ENGINE	
Air cleaner double filters	•
Auto idle system	•
Auto shut-down control	•
Cartridge-type engine oil filter	•
Cartridge-type fuel pre-filter	•
Cartridge-type fuel main filter	•
Dust-proof indoor net	•
Dry-type air filter with evacuator valve (with air filter restriction indicator)	•
Electrical fuel feed pump	•
ECO/PWR mode control	•
Engine oil drain coupler	•
Engine warm-up device	•
Fan guard	•
Fuel cooler	•
Cold fuel resistance valve	0
High performance water separator	•
Isolation-mounted engine	•
Muffler filter	•
Pre-cleaner	0
Radiator, oil cooler and intercooler	•
Radiator reserve tank	•
50 A alternator	•

#### HYDRAULIC SYSTEM

Auto power lift	•
Control valve with main relief valve	•
Full-flow filter	•
High mesh full flow filter with restriction indicator	0
Hose rupture valve	0
Pilot filter	•
Power boost	•
Suction filter	•
Swing dampener valve	•
Extra port for control valve	•
Variable reliefvalve for breaker & crusher	•
Work mode selector	•

CAB	
Auxiliary function lever (Breaker assist)	0
All-weather sound suppressed steel cab	•
AM-FM radio	•
Ashtray	•
Auto control air conditioner	•
AUX. terminal and storage	•
CRES V (Center pillar reinforced structure) cab	•
Drink holder with hot & cool function	•
Electric double horn	•
Engine shut-off switch	•
Equipped with reinforced, tinted (green color) glass windows	•
Evacuation hammer	•
Fire extinguisher bracket	0
Floor mat	•
Footrest	•
Front window washer	•
Windows on front, upper, lower and left side can be openend	•
Glove compartment	•
Hot & cool box	•
Intermittent windshield wipers	•
Key cylinder light	•
Laminated round glass window	0
LED room light with door courtesy	•
OPG front guard Level II (ISO10262) compliant cab	0
OPG top guard fitted Level II (ISO10262) compliant cab	0
Pilot control shut-off lever	•
Rain guard	0
Rear tray	•
Retractable seat belt	•

ROPS (ISO12117-2) compliant cab

Seat adjustment part : backrest, armrest, height and angle, slide

Seat : air suspension seat with heater •

Sun visor (front window/side window) O

Transparent roof with slide curtain

4 fluid-filled elastic mounts 12 V power outlet

24 V cigarette lighter

•

0

Rubber radio antenna

forward / back Short wrist control levers

2 speakers

#### Standard equipment O ...... Optional equipment

UNDERCARRIAGE

4 tie down hooks

ZAXIS 180LC

ZAXIS 180LCN

600 mm triple grouser shoes

500 mm triple grouser shoes

**MONITOR SYSTEM** Alarm buzzers: overheat, engine oil pressure, overload Alarms: overheat, engine warning, engine oil pressure, alternator, minimum fuel level, hydraulic filter restriction, air filter restriction, work mode, overload, Display of meters: water temperature, hour, fuel rate, clock Other displays: work mode, auto-idle, glow, rearview monitor, operating conditions, etc 32 languages selection •

#### LIGHTS

Additional cab roof front lights	0
Additional cab roof rear lights	0
Additional boom light with cover	0
Rotating lamp	0
2 working lights	•

#### UPPER STRUCTURE

Electric fuel refilling pump with auto stop and filter	•
Fuel level float	•
Hydraulic oil level gauge	•
Rear view camera	•
Rear view mirror (right & left side)	•
Swing parking brake	•
Tool box	•
Undercover	•
Utility space	•
3 900 kg counterweight	•
2 x 74 Ah batteries	•

Bolt-on sprocket	•
Reinforced track links with pin seals	•
Travel motor covers	•
Travel parking brake	•
Track undercover	0
Upper and lower rollers	•
1 track guard (each side) and hydraulic track adjuster	•
2 track guards (each side) and hydraulic track adjuster	0

## FRONT ATTACHMENTS

Casted bucket link A	•
Centralized lubrication system	•
Dirt seal on all bucket pins	•
Flanged pin	•
HN bushing	•
Reinforced resin thrust plate	•
WC (tungsten-carbide) thermal spraying	•
Welded bucket link A with welded hook	0

#### **ATTACHMENTS**

Accessories for 2 speed selector	0
Additional pump (30 L/min)	0
Assist piping	0
Attachment basic piping	•
Breaker and crusher piping	•
HSB Parts for breaker and crusher	•
Pilot accumulator	0

#### **MISCELLANEOUS**

Global e-service	•
Lockable fuel refilling cap	•
Lockable machine covers	•
Onboard information controller	•
Skid-resistant tapes, plates and handrails	•
Standard tool kit	•
Travel direction mark on track frame	•
Theft prevention system*	0

Standard and optional equipment may vary by country, so please consult your Hitachi dealer for details.

<sup>\*</sup> Hitachi Construction Machinery cannot be held liable for theft, any system will just minimize the risk of theft.

# **MEMO**



#### - Hitachi Environmental Vision 2025 -

The Hitachi Group released the Environmental Vision 2025 to curb annual carbon dioxide emissions. The Group is committed to global production while reducing environmental impact in life cycles of all products, and realizing a sustainable society by tackling three goals — prevention of global warming, recycling of resources, and enhancement of ecosystem.

#### Reducing Environmental Impact by New ZAXIS

Hitachi makes a green way to cut carbon emissions for global warming prevention according to LCA\*. New ZAXIS utilizes lots of technological advances, including the new ECO mode, and Isochronous Control. Hitachi has long been committed to recycling of components, such as aluminum parts in radiators and oil cooler. Resin parts are marked for recycling.

\*Life Cycle Assessment – ISO 14040



Prior to operating this machine, including satellite communication system, in a country other than a country of its intended use, it may be necessary to make modifications to it so that it complies with the local regulatory standards (including safety standards) and legal requirements of that particular country. Please do not export or operate this machine outside the country of its intended use until such compliance has been confirmed. Please contact your Hitachi dealer in case of questions about compliance. These specifications are subject to change without notice.

Illustrations and photos show the standard models, and may or may not include optional equipment, accessories, customer installed and modified parts, optional parts and all standard equipment with some differences in color and features. Before use, read and understand the Operator's Manual for proper operation.

Hitachi Construction Machinery www.hcme.com

KS-EN217EU